





# ONE DIRECTION, ENDLESS OPPORTUNITIES.

CORPORATE PRESENTATION
Q3 FY 2023-24







**KOPRAN LIMITED** 

### **SAFE HARBOUR STATEMENT**



This quarterly investor presentation has been prepared by Kopran Limited ('Kopran') and does not constitute a prospectus or placement memorandum or an offer to acquire any securities. This presentation or any other documentation or information (or any part thereof) delivered or supplied, should not be deemed to constitute an offer.

No representation or warranty, express or implied, is made as to, and no reliance should be placed on, the fairness, accuracy, completeness or correctness of such information or opinions contained herein. The information contained in this presentation is only current as of its date. Certain statements made in this presentation may not be based on historical information or facts and may be 'forward-looking statements', including those relating to the general business plans and strategy of Kopran, its future financial condition and growth prospects, future developments in its industry and its competitive and regulatory environment, and statements which contain words or phrases such as 'will', 'expected to', 'horizons of growth', 'strong growth prospects', among many others, or similar expressions or variations of such expressions. These forward-looking statements involve a number of risks, uncertainties and other factors that could cause actual results, opportunities and growth potential to differ materially from those suggested by the forward-looking statements. These risks and uncertainties include, but are not limited to, risks with respect to API and Formulation businesses.

Kopran may alter, modify, or otherwise change in any manner, the content of this presentation, without obligation to notify any person of such revision or changes. This presentation cannot be copied and disseminated in any manner.

# KOPRAN LIMITED A GLOBAL PHARMACEUTICAL COMPANY




An integrated Pharmaceutical Company, committed to supplying International Quality Formulations and Active Pharmaceutical Ingredients (APIs) globally

State-of-the-art manufacturing facilities and products with various accreditations and approvals by major global regulatory authorities

The formulations vertical is operated through Kopran Limited

The API vertical is being operated under Kopran Research Laboratories Ltd. (KRLL), a wholly owned subsidiary of Kopran Limited







### **BUSINESS OVERVIEW API**



#### API VERTICAL

Development, manufacturing and sale of diverse APIs and Advanced Intermediates

One of the leaders in Atenolol

One of the major players in Sterile Carbapenems

World-class facility and quality systems

Catering export and domestic market

# DEDICATED AND VERSATILE FACILITIES FOR

Atenolol

Cephalosporins - Non-Sterile & Sterile

\_\_\_\_

Macrolides

Granules

Sterile Carbapenems

Multipurpose plants

Pilot plants

# PRODUCT SEGMENTS

Anti-hypertensive

Macrolide

Neuromodulator

Urological

Anti-infective/Anti-acne

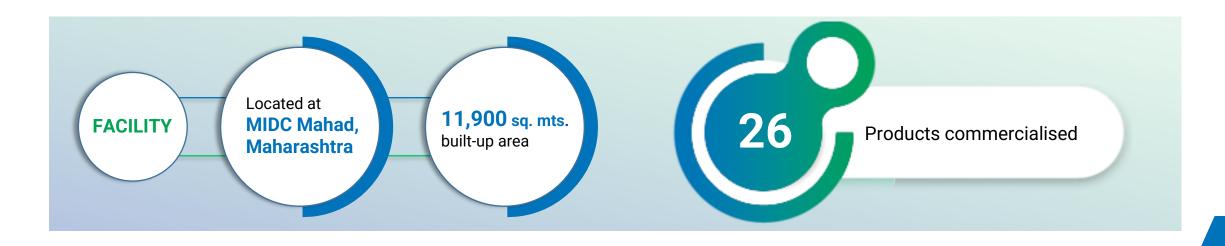
Sterile Carbapenem

Sterile Cephalosporin

Anti-thrombotic

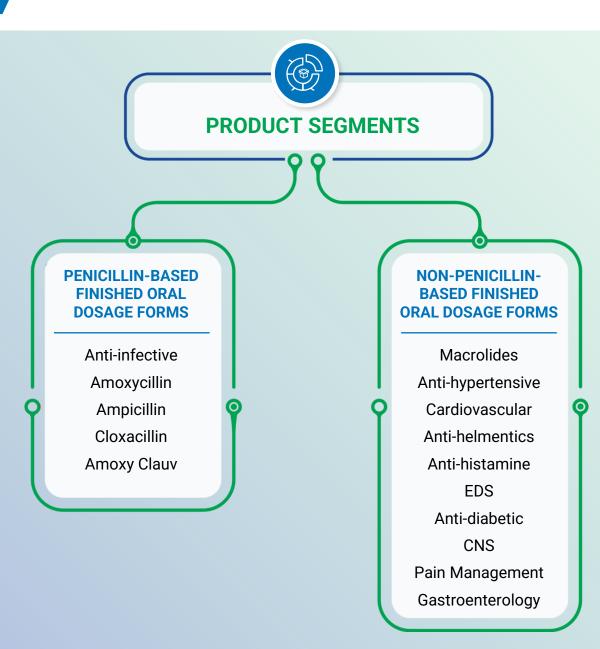
Intermediate

Anti-diabetic



# **BUSINESS OVERVIEW FORMULATIONS**







#### **FORMULATIONS VERTICAL**

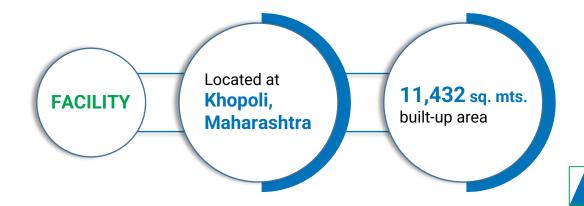
Development and manufacturing of oral solid dosages and dry powder formulations for both Penicillin- and Non-Penicillin-based drugs

Catering 100% export markets of both Regulated and Non-Regulated markets

Manufacturers of more than 100 dosages meeting the standards of international markets which includes Tablets, Capsules, Dry Powder and Suspension

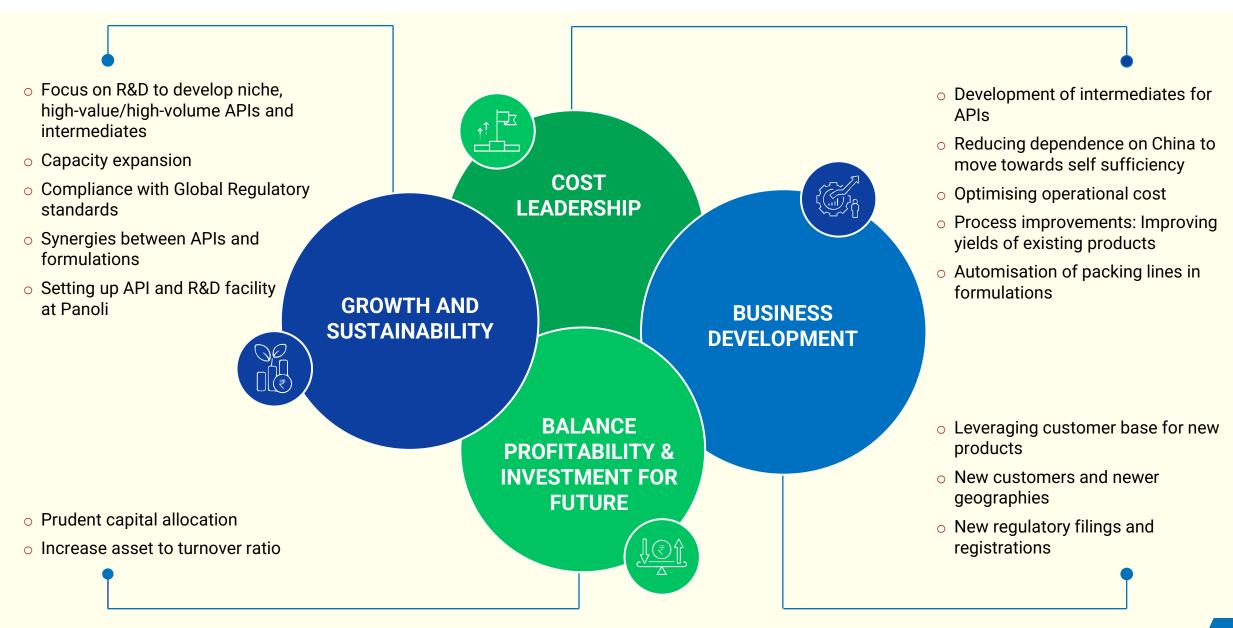
#### **DEDICATED FACILITIES**

- Penicillin-based finished oral dosage forms
- Non-Penicillin-based finished oral dosage forms



### DRIVING SUSTAINABLE GROWTH: STRATEGIC IMPERATIVES





# DRIVING SUSTAINABLE GROWTH REGULATORY COMPLIANCE

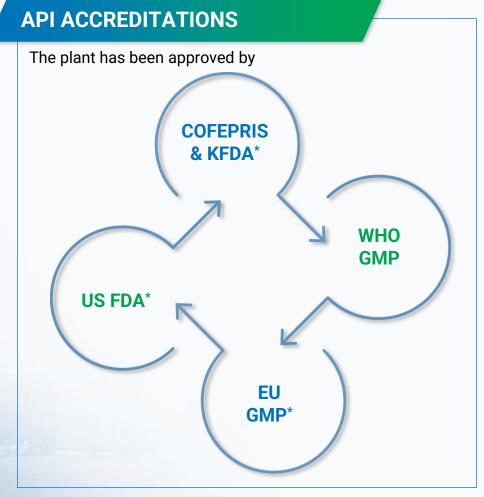


#### OFFERING BEST-IN-CLASS QUALITY THROUGH STRICT COMPLIANCE

#### FORMULATIONS ACCREDITATIONS

Approved by 15 countries including MHRA (UK), SAPHRA South Africa (formerly MCC), MMA Malta (EU GMP), Health Canada (Canada), FDA Philippines, DAV Vietnam, FDA Thailand, TMDA Tanzania (formerly TFDA), NDA Uganda, PPB Kenya, EFDA Ethiopia, MCAZ Zimbabwe, MOH Oman, MOH Iraq, MOH Yemen

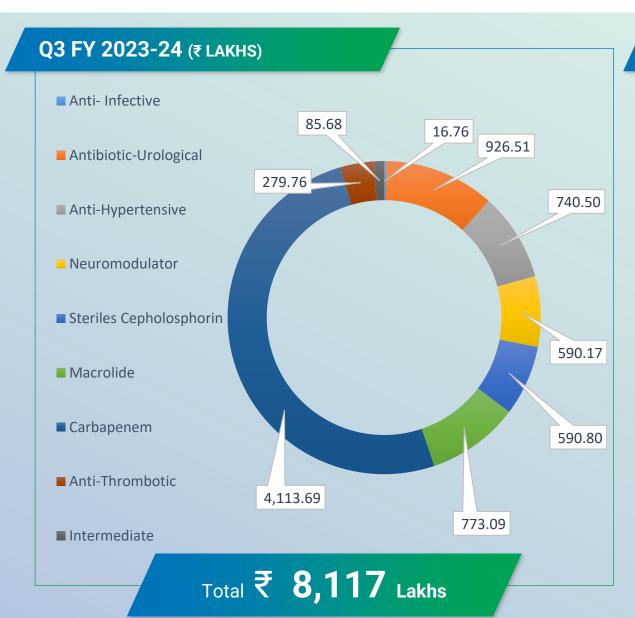
The Company maintains highest global regulatory standards of manufacturing and quality at its all plants

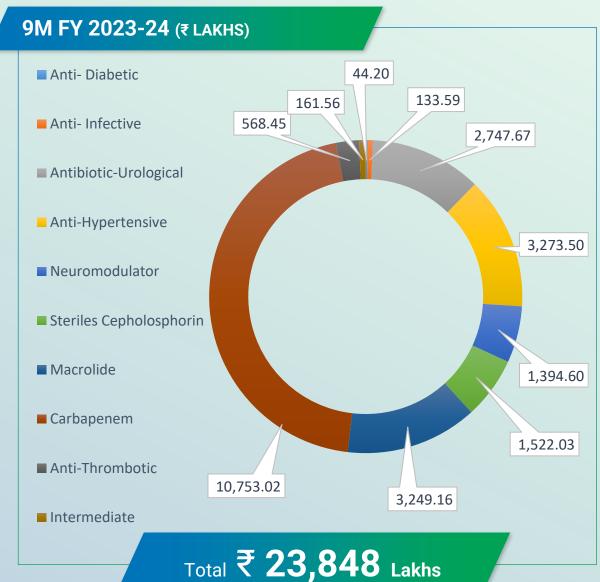




# APIS OPERATIONAL HIGHLIGHTS SEGMENT-WISE REVENUE MIX

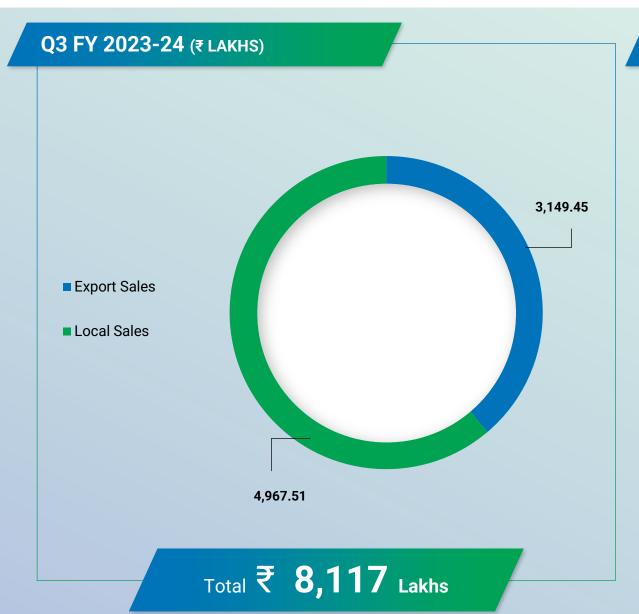


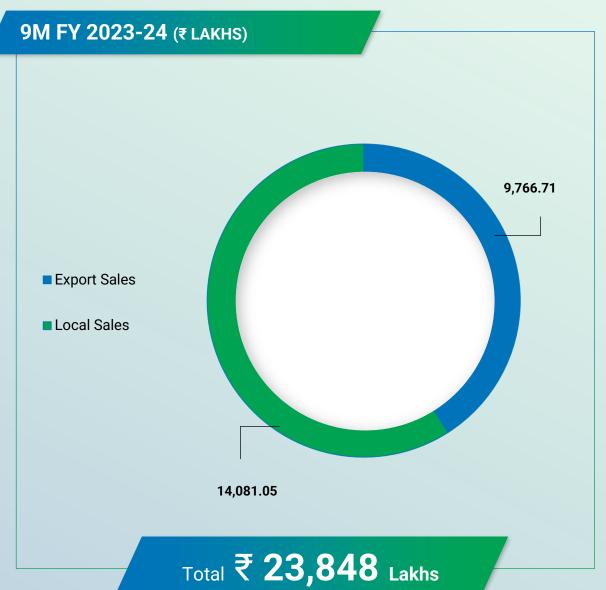




# APIS OPERATIONAL HIGHLIGHTS MARKET-WISE REVENUE MIX

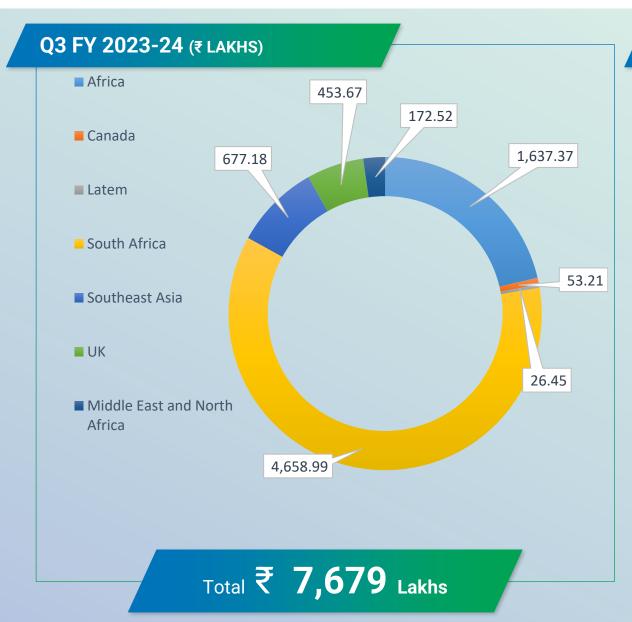


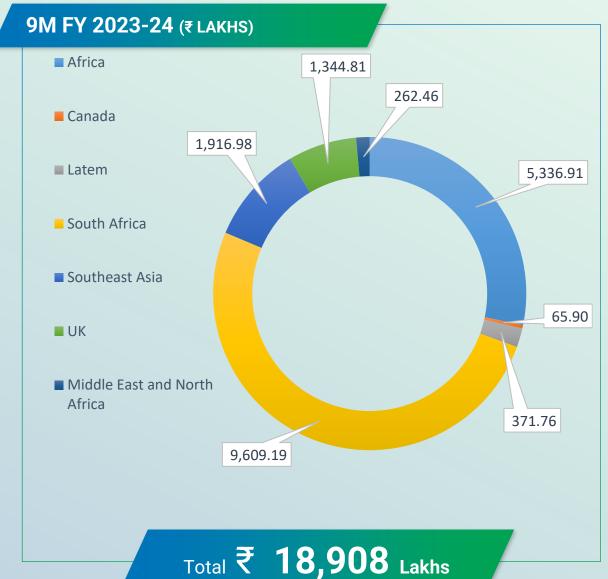




# Formulations OPERATIONAL HIGHLIGHTS REGION-WISE SALES BREAK-UP



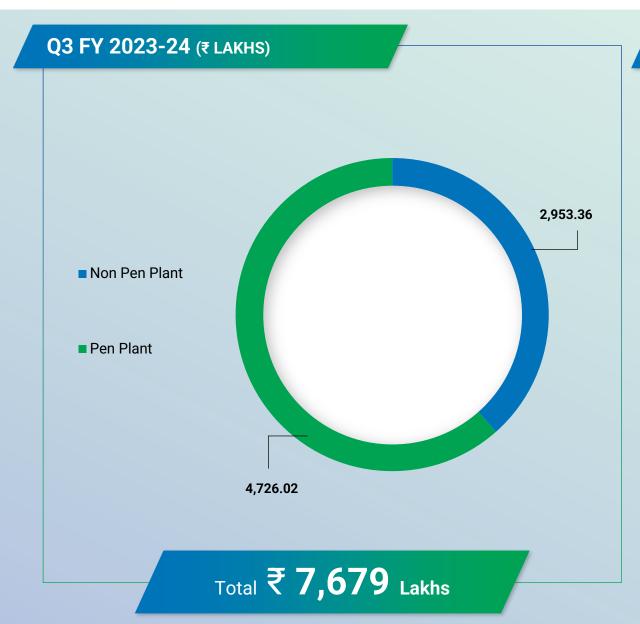


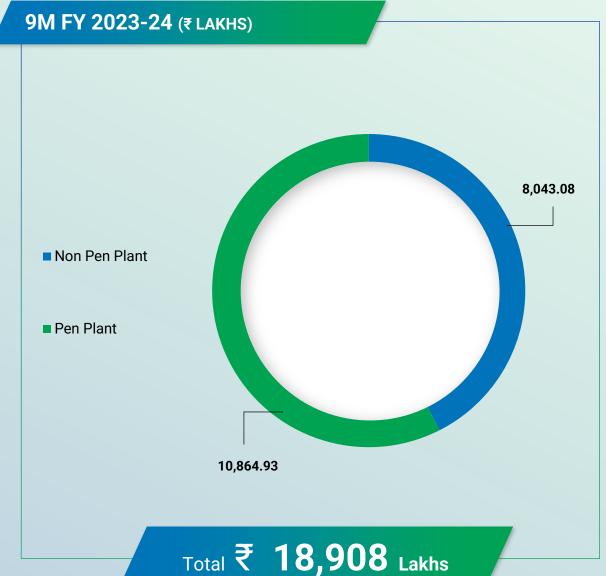


Note: Excluding Scrap Sales

# Formulations OPERATIONAL HIGHLIGHTS PRODUCT-WISE REVENUE MIX







Note: Excluding Scrap Sales



# FINANCIAL HIGHLIGHTS Consolidated



PARTICULARS	Q3 FY 2023-24	Q2 FY 2023-24	Q3 FY 2022-23
Revenue from Operations	16,135	15,259	16,022
EBITDA	2,358	2,283	1,384
Net Profit	1,579	1,377	661

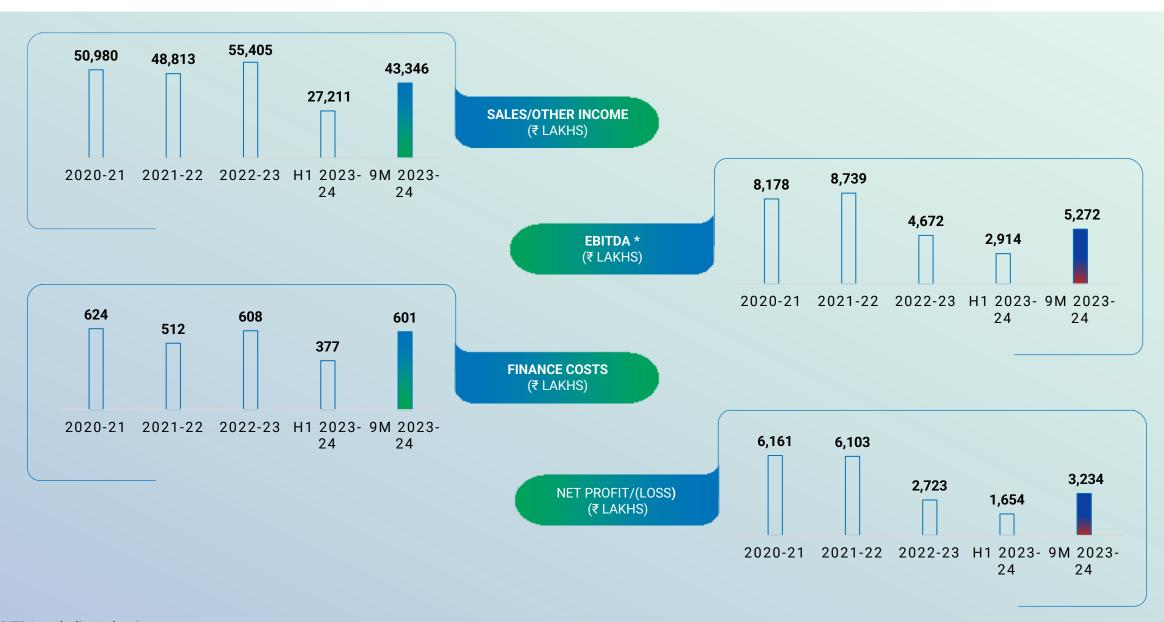
PARTICULARS	9M FY 2023-24	H1 FY 2023-24	FY 2022-23
Net Debt: Equity	0.19	0.20	0.14
RoCe (%)	12.1	9.0	7.9

# **Summary**

- Revenue from operations increased to ₹ 16,135 Lakhs in Q3 FY 2023-24 as compared to ₹ 16,022 Lakhs in Q3 of FY 2022-23.
- EBITDA grew from ₹ 1,384 Lakhs in Q3 of FY 2022-23 to ₹ 2,358 Lakhs during the third quarter of the current financial year.
- Net Profit grew by 139% to record ₹ 1,579 Lakhs as against ₹
   661 Lakhs in Q3 of FY 2022-23.
- The EBITDA margins also improved due to better product mix.

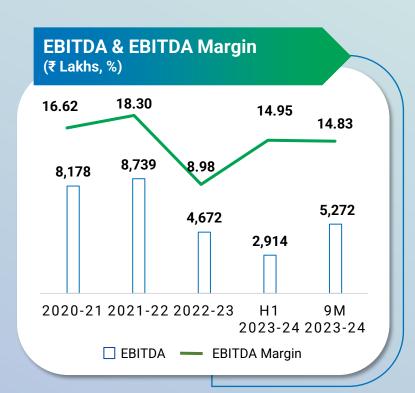
### FINANCIAL HIGHLIGHTS SNAPSHOT

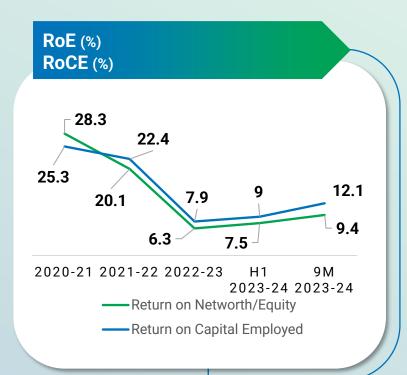




# FINANCIAL HIGHLIGHTS BUILDING SHAREHOLDER VALUE YEAR ON YEAR









# **CONSOLIDATED FINANCIAL HIGHLIGHTS**



PARTICULARS	9M FY 2023-24	FY 2022-23	FY 2021-22	FY 2020-21	FY 2019-20
Revenue from Operations	42,851	55,098	47,752	49,181	35,949
Equity Share Capital	4,821	4,821	4,821	4,325	4,324
Other Equity	42,555	39,104	37,796	20,177	14,643
Net Worth	47,376	43,925	42,617	24,503	18,968
Fixed Assets(net)	25,991	23,457	18,623	15,508	14,139
Borrowings	9,823	7,524	7,248	6,429	7,806
EBITDA	5,272	5,180	8,739	8,178	4,696
Finance Costs	601	608	512	623	891
Depreciation	929	1,271	1,110	1,019	957
Tax Expenses	1,003	883	2,075	2,172	726
Net Profit	3,234	2,723	6,103	6,183	2,120
Earnings Per Share(Rs)	6.71	5.65	13.77	14.24	4.86

Note: EBITDA excluding other income

# **GOVERNANCE** BOARD OF DIRECTORS









MR. ADARSH RAJENDRA SOMANI DIRECTOR



MRS. MAMTA BIYANI INDEPENDENT DIRECTOR



MR. NARAYAN ATAL
INDEPENDENT DIRECTOR



DR. SIDDHAN SUBRAMANIAN INDEPENDENT DIRECTOR



DR. SUNITA BANERJI
INDEPENDENT DIRECTOR



MR. SUSHEEL SOMANI DIRECTOR



MR. VARUN SURENDRA SOMANI DIRECTOR

### **CONTACT US**



#### **ABOUT KOPRAN LIMITED:**

Kopran Limited is an integrated Pharmaceutical Company, committed to manufacturing and supplying International Quality Formulations and APIs worldwide. Kopran's manufacturing facilities and products have accreditations across all the continents. Research & Development for New Products and Processes for both Formulations & APIs form the strategy of Kopran's growth.

#### **REGISTERED OFFICE:**

Parijat House, 1076, Dr. E. Moses Road, Worli, Mumbai – 400 018, Maharashtra (India)

Corporate Identification No.: L24230MH1958PLC011078

For more information about us, please visit www.kopran.com or contact:

Name: Sunil Sodhani
Tel.: +91 8692991999
Email: sunil@kopran.com

